

**Underground Distribution** 

## **Fuse Service Equipment**

# Series 6 House Service Cut-outs (SNE) 240V/415V

Compliant to BS 7657: 2010, the well-established Series 6 range sets the standard for safety and convenience, for 240/415V House Service Cut-outs. It is especially suited to Separate Neutral and Earth (SNE) Systems.

Simple to install, the range comprises a single-pole and a single-pole-and-neutral and Earth model. The Cut-outs may be combined to form triple pole sets. All models can be rated up to 100A.

Socket-headed terminal screws (operated by a custom designed screwdriver) give positive engagement every time. In addition, all the phase terminal screws are held captive in the base of each unit.

As an alternative to fitting a fuselink, we can provide a solid link version, which is denoted by a red coloured carrier.

Sharply serrated double entry phase and • Glass Reinforced Polyester (GRP) neutral terminals are suitable for Aluminiummouldings give high mechanical or Copper conductors up to 35mm strength and will neither support combustion or track at working voltage.

Fuse-clips are precision designed to ensure low contact resistance every time.

The busbarring in of new supplies is quick, safe and simple with our uniquely designed

Busbar, which interconnects via the incoming cable entry ports of each unit.

 Busbarring facilities by means of an insulated Busbar which interconnects
 via the cable entry ports.

• CNE link, fitted in open position, closed by removing knockout between neutral and earth terminals and relocating link.

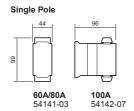


## **Fuse Service Equipment**

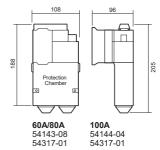
Description	Product Code	
	60/80A	100A
Single Pole Cut-out	54141-03	54142-07
Single Pole and Neutral (with separate earth terminal & CNE link in open position)	54143-08	54144-04
Protection Chambers (with 2 PVC Bushes	and blank entries)	
For Single Pole and Neutral and Earth	set54317-01	
For Triple Pole and Neutral and Earth	set54318-02	
Accessories and Spares		
2 way Busbar	54382-85	
Fuse Carriers	60/80A 54365-10	100A 54365-13
Insulated Hexagon Headed Screwdriver	53485-36	
Solid link in red carrier (used in place of fuselink)	54365-05	
Fuselink BSHD 60269-3:2010, BS 88-3:2010		
16 x 22 x 57mm to suit 60/80A Carrier	16 x 30 57mm to suit 100A Carrier	
30A 58332-04	30A 58332	2-30
60A 58333-07	60A 58333	3-11
80A 58334-08	80A 58334	l-04
100A 58334-09	100A 58334	l-06
Isolator		
Single Pole and Neutral and Earth (fitted with red solid link carrier)	54361-01	
Maximum Cable Sizes		
Phase and Neutral (incoming and outgoing)	35mm²	
Earth	25mm³	
Time switch	10mm³	

Note: For single-pole-and-neutral and triple-pole-and-neutral sets, the Cut-outs and protection chambers are supplied as separate items for on site assembly

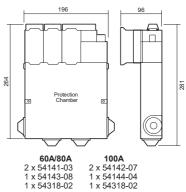




### Single Pole and Neutral and Earth Set



#### Triple Pole and Neutral and Earth Set



All dimensions in mm

Fuselink to BSHD 60269-3:2010, BS 88-3:2010 for use with 60A/80A carrier



Fuselinks available from 20-80 amps

22 All dimensions in mm 16

Fuselink to  $\overset{57}{\text{BSHD}}$  60269-3:2010, BS 88-3:2010 fgg use with 100A carrier



Fuselinks available from 30-100 amps

All dimensions in mm

General Note: The equipment in this publication should be installed by a suitably qualified person. Sicame UK Limited reserves the right to make changes in product specification without notice or liability. All information is subject to Sicame UK's own data and is considered accurate at time this document was created.

© 2018 Sicame UK Limited. All rights reserved. No part of this document may be copied or reproduced in whole or in part without prior written approval of Sicame UK Limited.

